

UBP80

UNIVERSAL Power clamps



U	В	Р	8	0	N	N	Е
1	I	2	3	3	4	5	6

2 Version 1 Series

UB = **UNIVERSAL** power clamps fully adjustable opening angle: 0° to $135^{\circ}\,Max$

The opening angle range may vary according to the arm position and style $\mathbf{P} = \text{Pneumatic-standard}$

80 = Ø 80 mm

N = No sensor

(with protection plate)

E = Electronic sensor with M12

swivel connector

3 Size

6 Sensor **Arm position** 5 Arm style

 $V = 90^{\circ}$

 $0 = 180^{\circ}$

N = No arm

C = Central , 20 mm offset **D** = Right, 20 mm offset

S = Left, 20 mm offset

E = Central, 45 mm offset **F** = Right, 45 mm offset

 $\mathbf{L} = \text{Left}$, 45 mm offset

 $\mathbf{N} = \text{No arm}$

X = Central, oversized dowel holes Ø 8 H7, 20 mm offset

Y = Right, oversized dowel holes Ø 8 H7, 20 mm offset

Z = Left, oversized dowel holes Ø 8 H7, 20 mm offset

Double arm version available **UBP800DPE - UBP80VDPE**

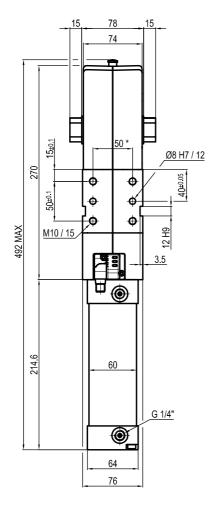


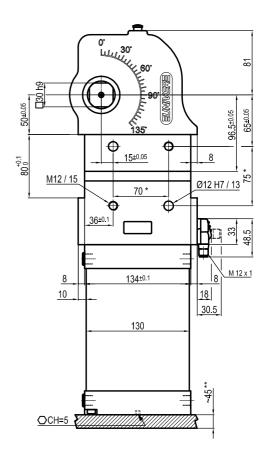


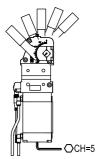


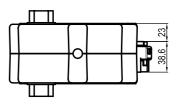
UBP80 NNE

UNIVERSAL Pneumatic clamp









Bore Ø	Holding moment	Clamping moment (0.5 MPa)	Weight (Clamping arm not included)
80 mm	4000 Nm	1100 Nm	9.3 Kg

Min./Max. operating pressure: 0,4 / 0,6 MPa Operating temperature: 5° ÷ 45° C Opening angle: adjustable Without arm

Electronic sensor with M12 swivel connector that can be orientated at 0°or 90°

Supply voltage: 10÷30 Vdc

IP code: IP 65

Pneumatic ports on both sides

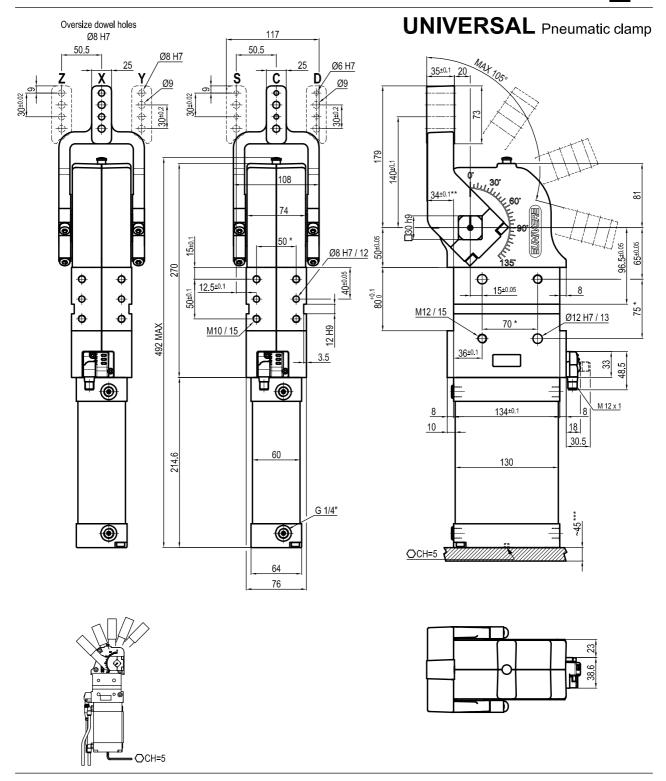
* : TOLERANCE BETWEEN DOWELS \pm 0.02, TO SCREW HOLES \pm 0.1 ** : AREA TO ACCES ANGLE ADJUSTMENT

Subject to technical modifications without notice

Automotive Rev. 03 24.03.16



UBP80 O_E



Bore Ø	Holding moment	Clamping moment (0.5 MPa)	Weight (Clamping arm not included)
80 mm	4000 Nm	1100 Nm	9.3 Kg

Min./Max. operating pressure: 0,4 / 0,6 MPa Operating temperature: 5° ÷ 45° C Opening angle: adjustable from 0° to 105° Horizontal arm mount position

Electronic sensor with M12 swivel connector that can be orientated at 0°or 90°

Supply voltage: 10+30 Vdc IP code: IP 65

Pneumatic ports on both sides

* : TOLERANCE BETWEEN DOWELS \pm 0.02, TO SCREW HOLES \pm 0.1

: TOLERANCE AT 80 mm FROM PIVOT POINT *: AREA TO ACCESS ANGLE ADJUSTMENT.

Subject to technical modifications without notice

Rev. 04 24.03.16

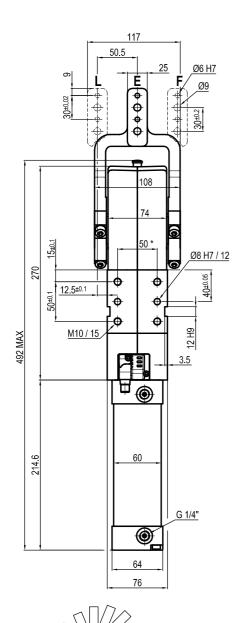
Automotive

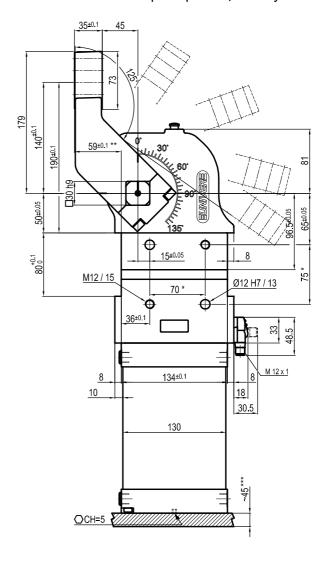


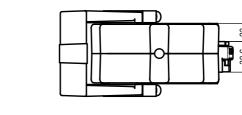
UBP80 O_E

UNIVERSAL Pneumatic clamp

arm at 45 mm from pivot point (arm style E-L-F)







OCH=5	
Clamping	

Bore Ø	Holding moment	Clamping moment (0.5 MPa)	Weight (Clamping arm not included)
80 mm	4000 Nm	1100 Nm	9.3 Kg

Min./Max. operating pressure: 0,4 / 0,6 MPa Operating temperature: 5° ÷ 45° C Opening angle: adjustable from 0° to 125° Horizontal arm mount position

Electronic sensor with M12 swivel connector that can be orientated at 0°or 90°

Supply voltage: 10÷30 Vdc

IP code: IP 65

Pneumatic ports on both sides

* : TOLERANCE BETWEEN DOWELS \pm 0.02, TO SCREW HOLES \pm 0.1 ** : TOLERANCE AT 80 mm FROM PIVOT POINT

*** : AREA TO ACCES ANGLE ADJUSTMENT

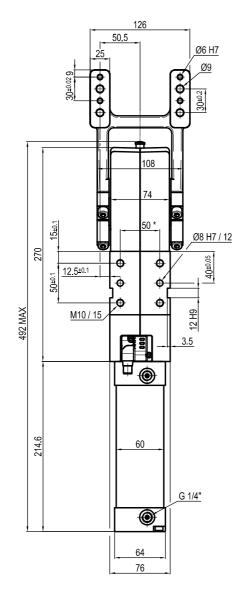
Subject to technical modifications without notice

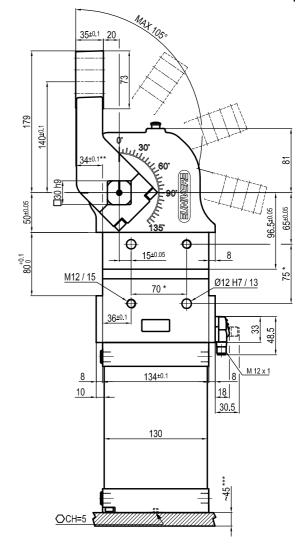
Automotive Rev. 02 24.03.16

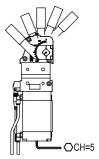


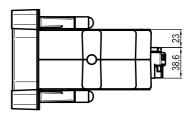
UBP80 ODPE

UNIVERSAL Pneumatic clamp









Bore Ø	Holding moment	Clamping moment (0.5 MPa)	Weight (Clamping arm not included)
80 mm	4000 Nm	1100 Nm	9.3 Kg

Min./Max. operating pressure: 0,4 / 0,6 MPa
Operating temperature: 5° ÷ 45° C
Opening angle: adjustable from 0° to 105°
Horizontal arm mount position
Electronic sensor with M12 swivel connector that can be orientated at 0° or 90°

Supply voltage: 10÷30 Vdc IP code: IP 65

Pneumatic ports on both sides

* : TOLERANCE BETWEEN DOWELS \pm 0.02, TO SCREW HOLES \pm 0.1 ** : TOLERANCE AT 80 mm FROM PIVOT POINT *** : AREA TO ACCESS ANGLE ADJUSTMENT.

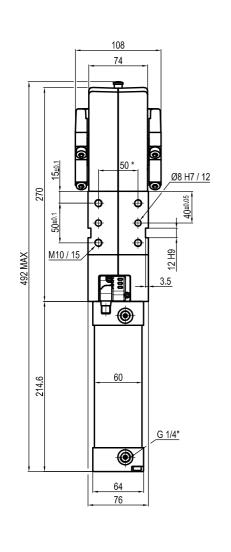
Subject to technical modifications without notice

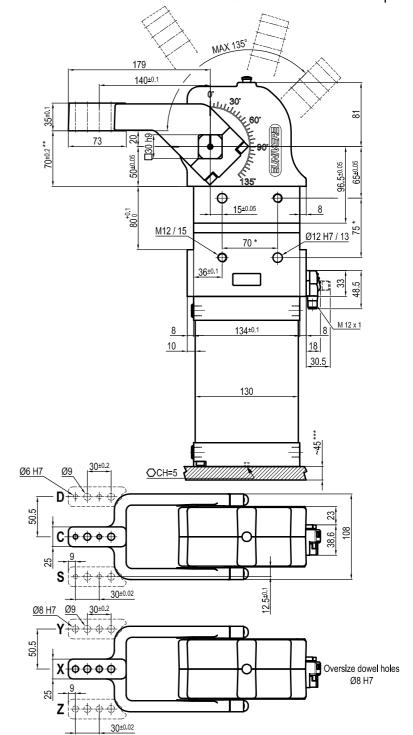
Automotive Rev. 04 24.03.16

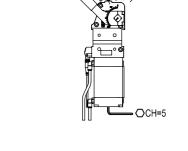


UBP80 V_E

UNIVERSAL Pneumatic clamp







Bore Ø	Holding moment	Clamping moment (0.5 MPa)	Weight (Clamping arm not included
80 mm	4000 Nm	1100 Nm	9.3 Kg

Min./Max. operating pressure: 0,4 / 0,6 MPa
Operating temperature: 5° ÷ 45° C
Opening angle: adjustable from 0° to 135°
Vertical arm mount position
Electronic sensor with M12 swivel connector that can be orientated at 0° or 90°

Supply voltage: 10÷30 Vdc

IP code: IP 65

Pneumatic ports on both sides

 \star : TOLERANCE BETWEEN DOWELS ± 0.02, TO SCREW HOLES ± 0.1 $\star\star$: TOLERANCE AT 80 mm FROM PIVOT POINT $\star\star\star$: AREA TO ACCESS ANGLE ADJUSTMENT.

Subject to technical modifications without notice

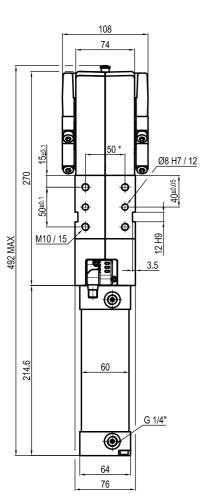
Automotive

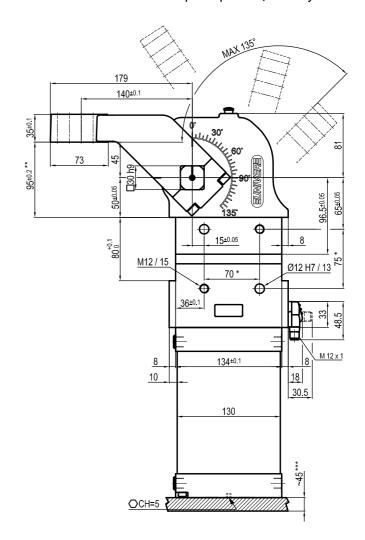


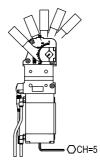
UBP80 V_E

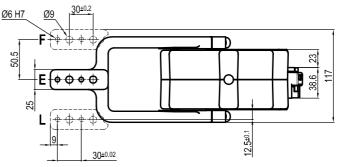
UNIVERSAL Pneumatic clamp

arm at 45 mm from pivot point (arm style E-L-F)









Bore Ø	Holding moment	Clamping moment (0.5MPa)	Weight (Clamping arm not included)
80 mm	4000 Nm	1100 Nm	9.3 Kg

Min./Max. operating pressure: 0,4 / 0,6 MPa
Operating temperature: 5° ÷ 45° C
Opening angle: adjustable from 0° to 135°
Vertical arm mount position
Electronic sensor with M12 swivel connector that can be orientated at 0° or 90° Supply voltage: 10÷30 Vdc

IP code: IP 65

Pneumatic ports on both sides

* : TOLERANCE BETWEEN DOWELS \pm 0.02, TO SCREW HOLES \pm 0.1 ** : TOLERANCE AT 80 mm FROM PIVOT POINT *** : AREA TO ACCES ANGLE ADJUSTMENT

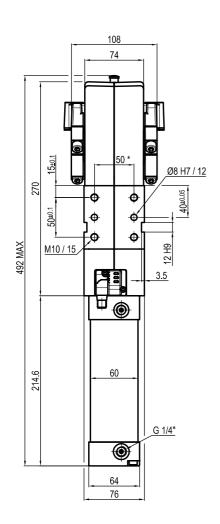
Subject to technical modifications without notice

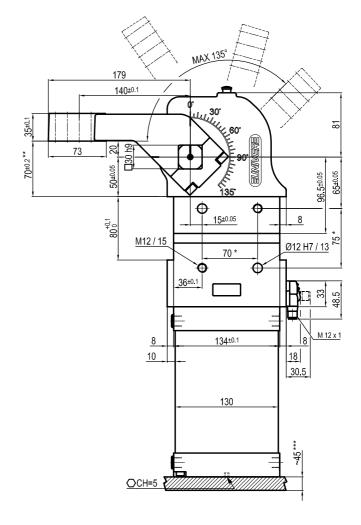
Automotive Rev. 02 24.03.16

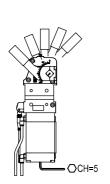


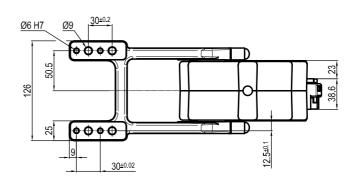
UBP80 VDPE

UNIVERSAL Pneumatic clamp









Bore Ø	Holding moment	Clamping moment (0.5 MPa)	Weight (Clamping arm not included)
80 mm	4000 Nm	1100 Nm	9.3 Kg

Min./Max. operating pressure: 0,4 / 0,6 MPa
Operating temperature: 5° ÷ 45° C
Opening angle: adjustable from 0° to 135°
Vertical arm mount position
Electronic sensor with M12 swivel connector that can be orientated at 0° or 90°

Supply voltage: 10÷30 Vdc

IP code: IP 65 Pneumatic ports on both sides

 \star : TOLERANCE BETWEEN DOWELS ± 0.02, TO SCREW HOLES ± 0.1 $\star\star$: TOLERANCE AT 80 mm FROM PIVOT POINT $\star\star\star$: AREA TO ACCESS ANGLE ADJUSTMENT.

Subject to technical modifications without notice

Automotive Rev. 04 24.03.16